



Quality People. Quality Projects.

# 2019 Construction Outlook Survey Results North Carolina Results

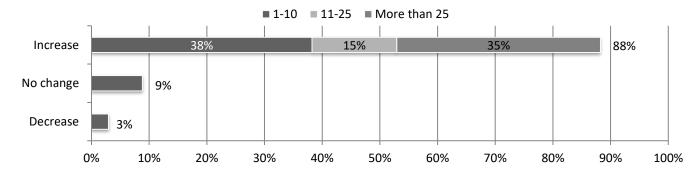
Total Responses: 40. Responses varied for some questions. Percentages are based on responses to each question and may not sum to 100 due to rounding.

**1.** Compared to 2018, do you expect the available dollar volume of projects you compete for in 2019 to be (answer for all market areas in which your business operates):

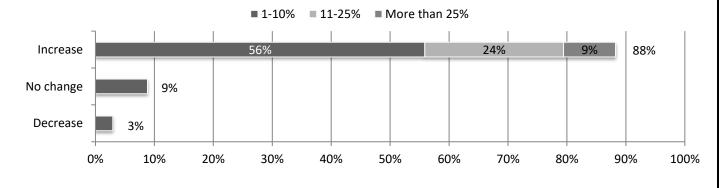
Market	Higher	Lower	Same	Net*
Manufacturing	33%	0%	67%	33%
Private Office	33%	4%	63%	30%
Highway	33%	10%	57%	24%
Retail, Warehouse, Lodging	27%	4%	69%	23%
Hospital	25%	8%	67%	17%
Power	26%	11%	63%	16%
Higher Education	22%	11%	67%	11%
Public Building	21%	10%	69%	10%
K-12 School	24%	16%	60%	8%
Federal (e.g., VA, GSA, USACE, NAVFAC)	17%	17%	66%	0%
Transportation (e.g., transit, rail, airport)	15%	20%	65%	-5%
Water/Sewer	16%	21%	63%	-5%
MultifamilyResidential	11%	16%	74%	-5%
Other	0%	0%	100%	0%

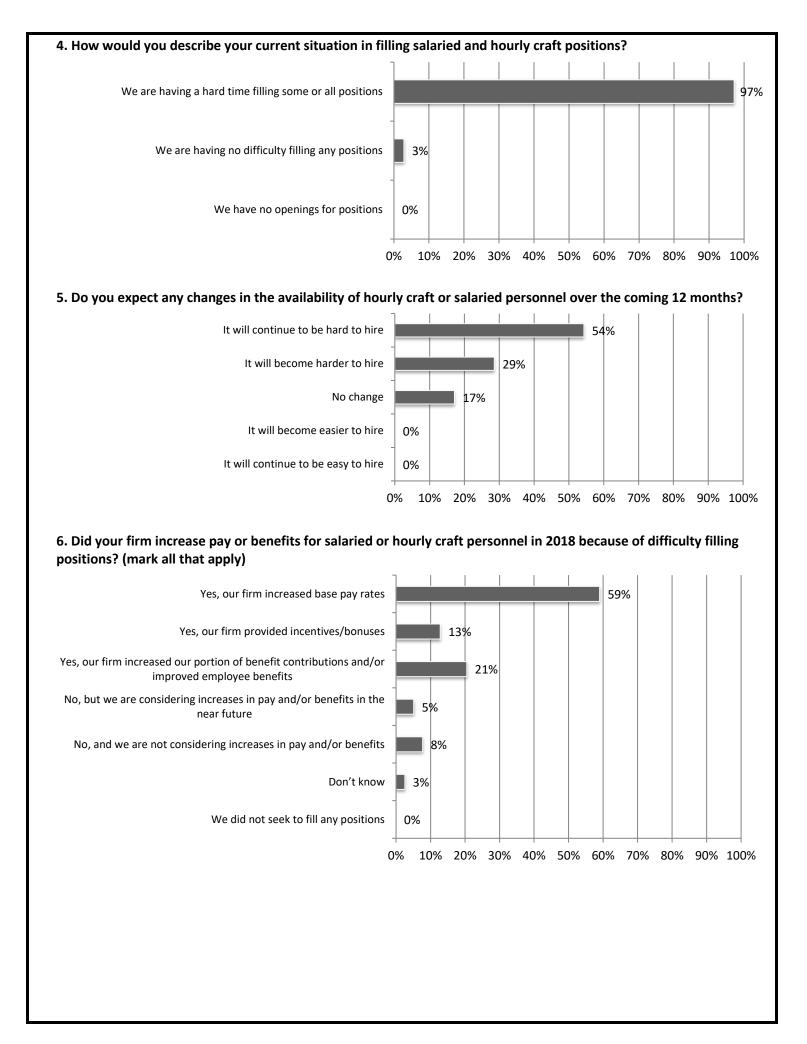
\*Net equals difference between number of "Higher" and "Lower" responses as percent of total.

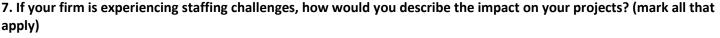
### 2. What numerical change do you expect in your headcount in 2019?

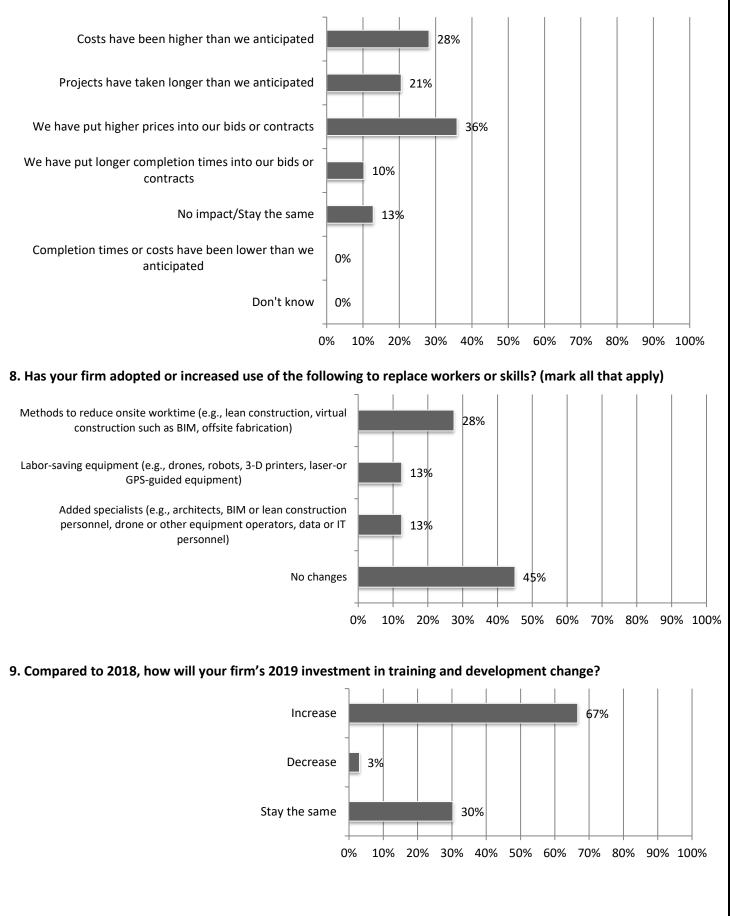


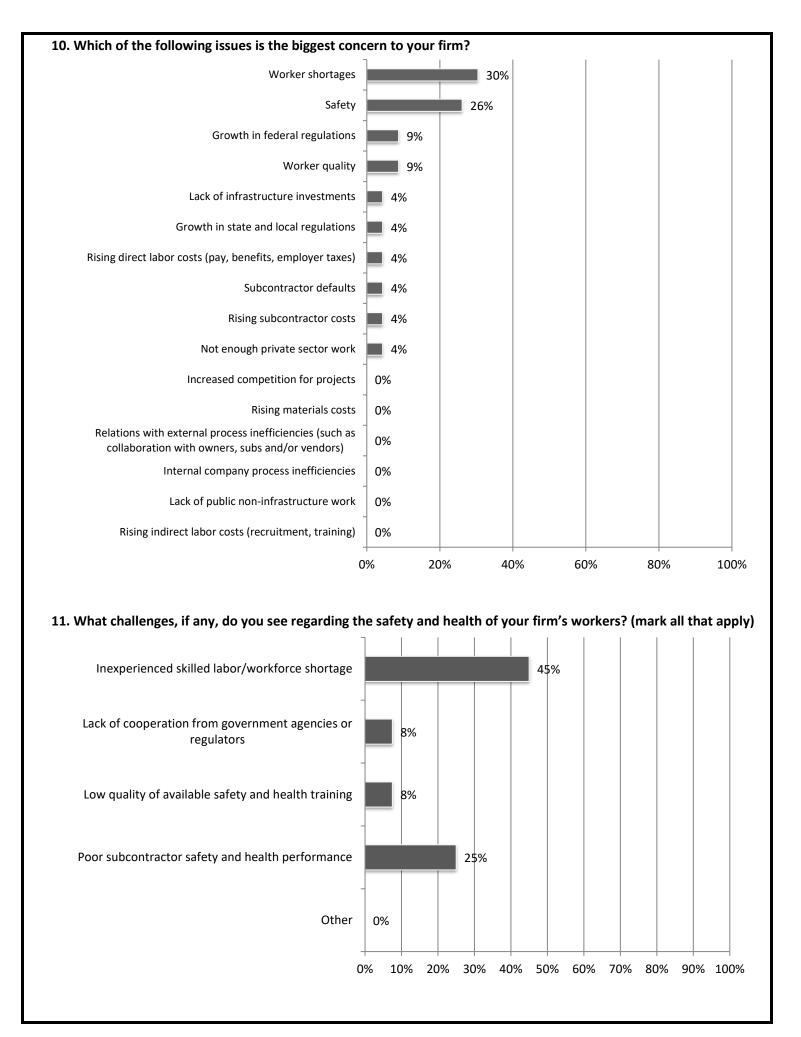
### 3. What percentage change do you expect in your headcount in 2019?



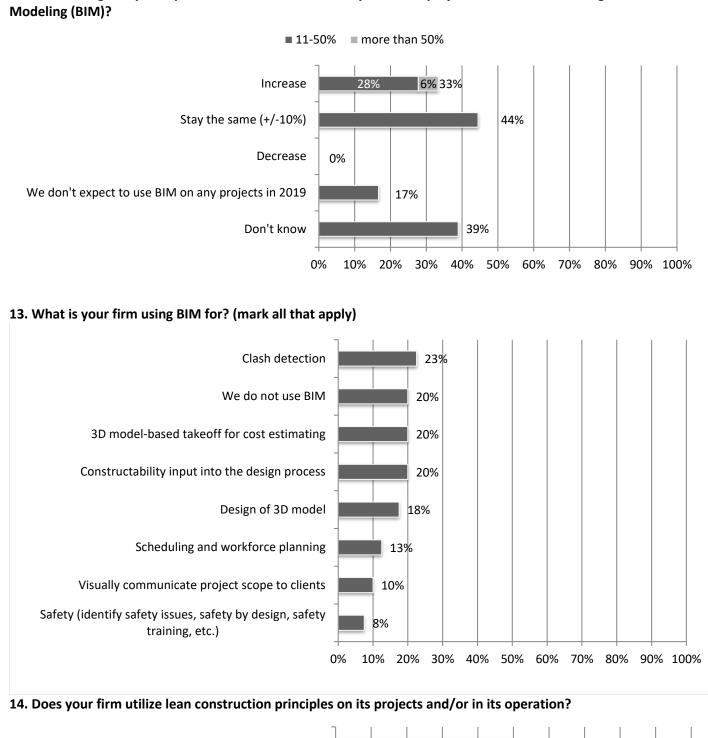


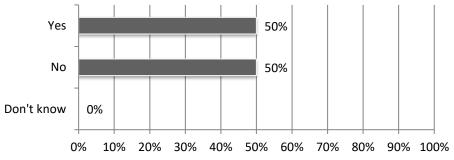


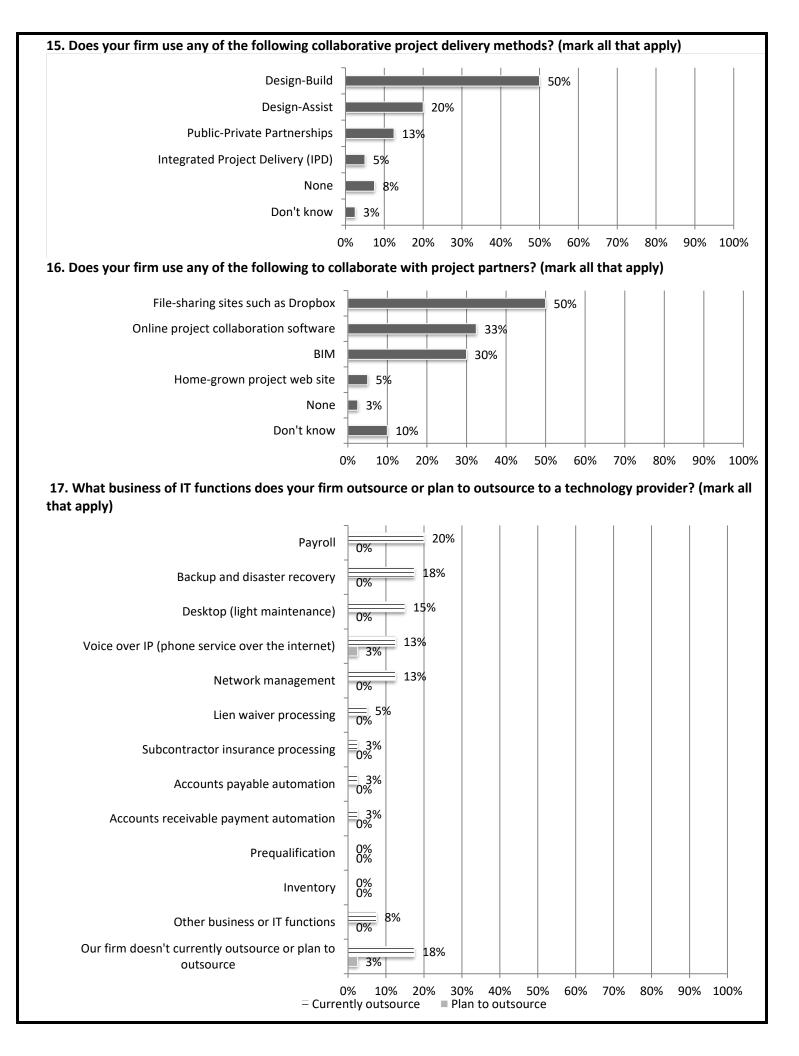


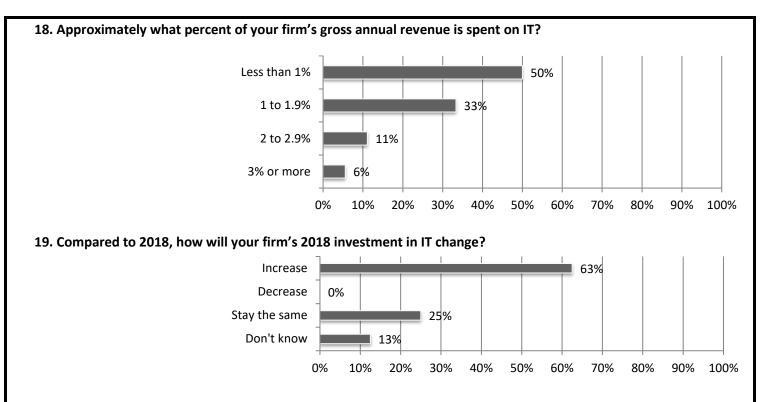


## 12. What change do you expect in 2019 in the number of your firm's projects that involve Building Information Modeling (BIM)?





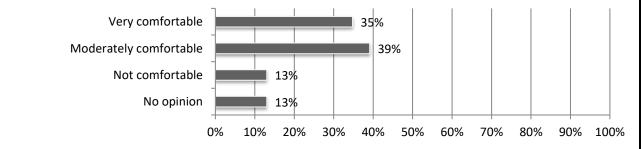


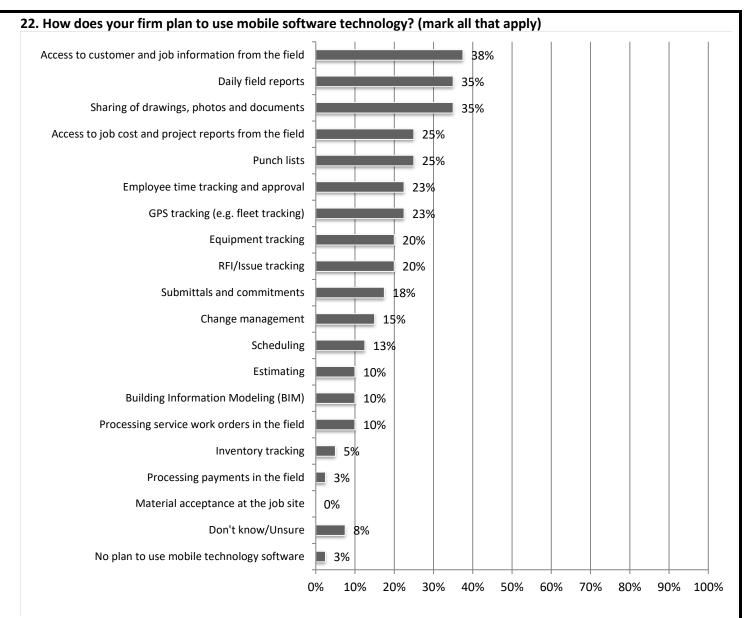


# 20. Compared to 2018, how will your firm's 2019 investment in the following technologies change? (mark all that apply)

Technologies	Increase	Stay the same	Decrease	Unsure
Document management software	36%	50%	0%	14%
Project management software	32%	55%	0%	14%
Estimating software	27%	68%	0%	5%
Accounting software	27%	68%	0%	5%
Project collaboration software	18%	68%	0%	14%
Human resources (HR) software	18%	64%	5%	14%
Payroll software	18%	68%	5%	9%
Building Information Modeling (BIM)	18%	64%	0%	18%
Client relationship management (CRM) software	14%	64%	0%	23%
Fleet tracking/management software	9%	74%	4%	13%
Subcontractor bid management/ITB software	9%	70%	0%	22%
Scheduling software	4%	83%	0%	13%
Prequalification software	0%	78%	0%	22%
Service management software	0%	73%	0%	27%

#### 21. How comfortable is your firm with moving its data to the cloud?





#### 23. Which of the following cloud service models does your firm plan to use? (mark all that apply)

